PANORAMA[™] SUPRA 6cm

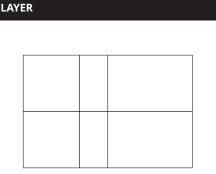
Product Number #368



- Riven stone surfaces and softened edges create the natural look of weathered flagstone
- Designed to be installed in an efficient repeating runner or ashlar pattern, with equal numbers of 1/2, square, and 3/2 stones
- Suitable for pedestrian-only applications, such as patios and sidewalks, with proper pavement design and installation
- Demi and Supra can be combined to create a six-piece system with expansive, industry-leading scale
- Made of durable concrete that won't decay, distort, or attract pests. Iron oxide pigments won't fade with extended UV exposure. Meets or exceeds applicable requirements of ASTM C936 and C1782

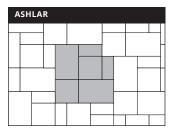
The Panorama[™] series features rectilinear shapes, riven surfaces, and rounded edges which recall the timeless appeal of weathered cut flagstone. Designed for repeating random runner and ashlar patterns, Panorama[™] Demi and Supra combos install quickly - they can even be combined to make a 6-piece pavement - and creates the aesthetic of historical Old World pavements. Panorama[™] is available in a range of sizes and heights to suit overlay, vehicular, and large-format applications.

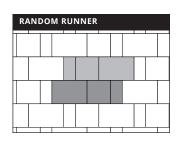
		8x16	16x16	16x24
Height	in	2.36	2.36	2.36
	mm	60.0	60.0	60.0
Width	in	7.87	15.75	15.75
	mm	200.0	400.0	400.0
Length	in	15.75	15.75	23.62
	mm	400.0	400.0	600.0
Units	ea/pl	20	20	20
	Width Length	mm Width in mm Length in mm	Height in 2.36 mm 60.0 Width in 7.87 mm 200.0 Length in 15.75 mm 400.0	Height in 2.36 2.36 mm 60.0 60.0 Width in 7.87 15.75 mm 200.0 400.0 Length in 15.75 15.75 mm 200.0 400.0 400.0



NOTES

Installation to applicable ICPI standards is required for warranty coverage. Made with natural materials, which vary in color, and Portland cement, which may effloresce - any implied warranty to the contrary is disclaimed.





PALLET weights are approximate; excludes shipping pallet

103 SF / 2,884 lbs

PAVERS









3 PALLETS DEMI : 8 PALLETS SUPRA

